

# **Daily Derivatives & Market Report**

	CONTENTS
Page No.	Particulars
2	Market Summary
3	Nifty Futures – Derivatives Snap
4	Bank Nifty Futures – Derivatives Snap
5	Activity in Nifty Options
6	What do Nifty Technical suggest
7	Derivative Analysis
8	Disclaimer

# Index Trend Analysis

Pivot(Daily)	Close	S2	<b>S</b> 1	Pivot	R1	R2	Daily	Weekly	Monthly
Nifty	10944	10854	10899	10970	11015	11086	Neutral	Buy	Neutral
Sensex	36546	36233	36390	36638	36795	37043	Neutral	Buy	Buy
Nifty Futures	10957	10856	10907	10986	11037	11116	Neutral	Buy	Neutral
Bank Nifty	27294	27072	27183	27333	27444	27593	Buy	Buy	Buy
CNX IT	16020	15883	15951	16048	16117	16214	Buy	Buy	Buy
CNX Midcap	16597	16407	16502	16667	16763	16928	Sell	Sell	Neutral
CNX Small Cap	5932	5859	5895	5957	5993	6054	Sell	Sell	Sell



#### Market Summary

Domestic Indices	Close	Points	% Chg
SENSEX	36546.5	-424.6	-1.2
NIFTY	10943.6	-125.8	-1.1
MIDCAP	14328.8	-203.2	-1.4
SMLCAP	13656.8	-122.0	-0.9
BSEFMC	11582.2	-175.9	-1.5
AUTO	18943.6	-660.1	-3.4
POWER	1781.6	-34.5	-1.9
REALTY	1768.7	18.8	1.1
BSE IT	15624.1	-86.6	-0.6
BANKEX	30546.6	-171.6	-0.6
OILGAS	13649.2	-238.5	-1.7
METAL	10266.3	-363.4	-3.4

Currency Futures	Close	Pre. Pts	% Chg
26-Feb-19 EUR-INR	81.13	81.13	0.00
26-Feb-19 USD-INR	71.42	71.42	0.00
26-Feb-19 GBP-INR	92.66	92.66	0.00
26-Feb-19 JPY-INR	65.10	65.10	0.00

Advance/ Decline	Adv	Dec	Un Ch.
NSE	614	1216	98
BSE	923	1616	112

FII/DII Capital Mkt*	Buy	Sell	Net
FII	4435	3591	844
DII	2865	3825	(960)

\*NOTE: - FII AND DII data figure is provisional

#### Market Commentary

Friday turned out to be a horrendous day of trade for Indian equity benchmarks with frontline gauges losing over a percent, breaching their crucial 11,000 (Nifty) and 36,600 (Sensex) levels. Sentiments remained dampened since start of the trade as traders remained wary on renewed concerns over US-China trade tiff. Traders failed to take any sense of relief with Finance Minister Piyush Goyal's statement that the rate cut by the RBI will give a boost to the economy by providing affordable credit to small businesses and homebuyers. The RBI has reduced repo rate (at which RBI lends to banks) by 0.25% to 6.25%, a move that will translate into softening interest rates. Traders also shrugged off report that India has jumped eight places to 36th position on the International Intellectual Property (IP) Index, which analyses the IP climate in 50 global economies, this year. India's eightpoint jump in 2019 from 44th position in 2018 is the highest increase among 50 nations mapped by the index. The report said the improvement reflects important reforms implemented by Indian policy-makers towards building and sustaining an innovation ecosystem for domestic entrepreneurs and foreign investors alike.

Weakness in Asian markets too weighed on sentiments as trade tensions renewed fears of a slowdown in global growth. Though, European markets were trading mostly in green after Germany's exports rebounded at a fasterthan-expected pace in December, exceeding expectations, while imports followed suit. Exports rose a calendar and seasonally adjusted 1.5 percent from November, when they declined 0.3 percent. Street had expected 0.5 percent growth. Imports climbed 1.2 percent month-on-month, recovering from a 1.3 percent slump in November.

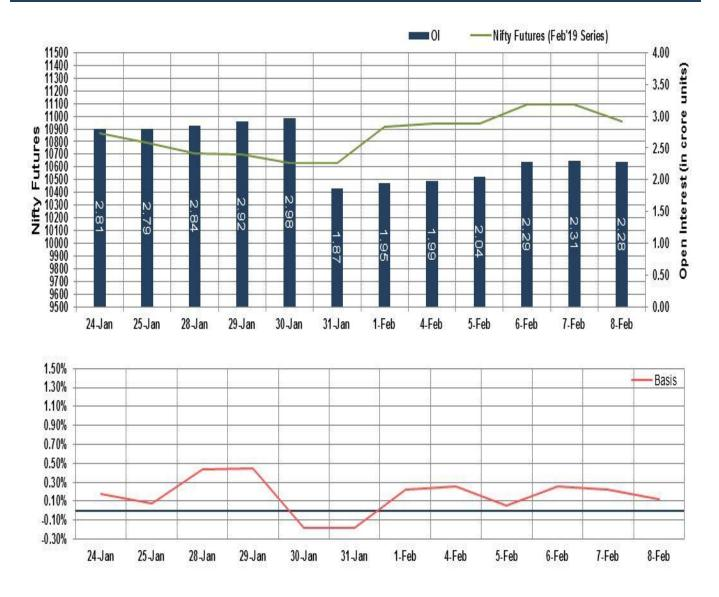
## Market Turnover & FII Derivative Data

Market TO	Current	Previous	Net%
BSE CASH	2686	2504	7
NSE CASH	30054	30955	(3)
NSE FO	597493	1797505	(67)

FII Derivatives	Buy	Sell	Net
Ind. Futures	3001	3225	(224)
Ind. Options	86224	84346	1878
Stk. Futures	12523	13321	(799)
Stk. Options	9610	9651	(41)

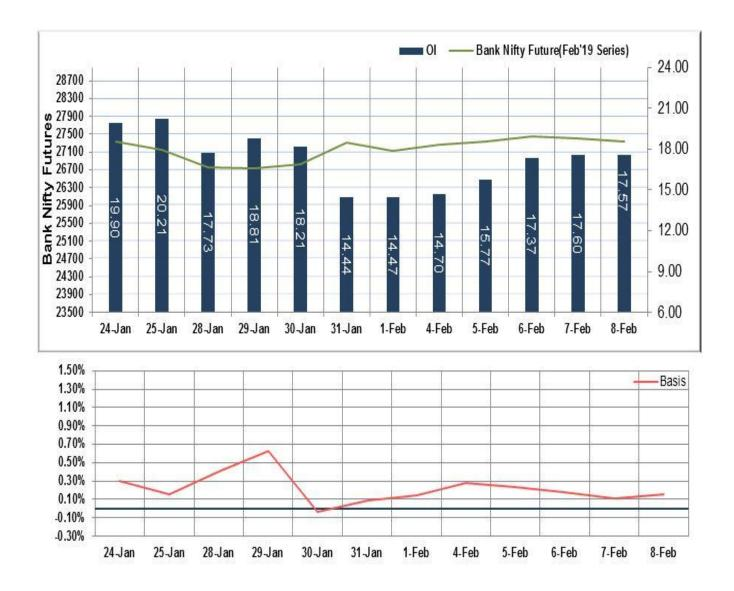


# Nifty Futures



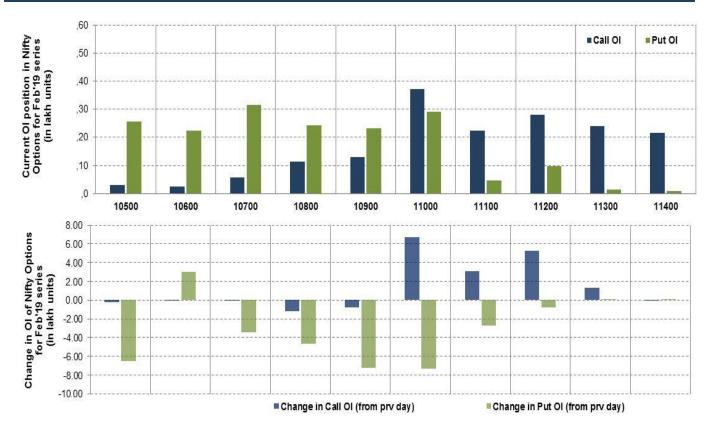


# Bank Nifty Futures





# Nifty Options



Note – Change in OI of Nifty Options refers to change from previous trading day Source-NSE, SIHL Derivatives Research (Institutional Equities)

- → Among Nifty calls 11,000 SP from the Feb month expiry was the most active call with an addition of 0.67 million in open interest.
- → Among Nifty puts, 10,700 SP from the Feb month expiry was the most active put with a reduction of 0.35 million open interests.
- → The maximum OI outstanding for Calls was at 11,000 SP (3.73mn) and that for Puts was at 10,700 SP (3.14mn)



## Nifty Technical & Indices Levels



Nifty Cash prices have settled at 10943.06 down by 1.1 percent from the previous close. On the upper side it has resistance of 11000 and 11050 levels, while lower side it has support of 10900 and 10850 levels. Intraday traders should be cautious and take position accordingly.



Fresh Longs ↑ Open Interest ↑ Price							
Script	Prev. OI	Cur. OI	% Chg. Ol	LTP	Price % Chg		
RELCAPITAL	8,634,000	10,282,500	19.09	129.75	11.04		
DLF	23,184,200	24,827,400	7.09	165.45	2.83		
KOTAKBANK	9,264,000	9,636,000	4.02	1300.60	0.92		
PCJEWELLER	9,873,500	10,211,500	3.42	76.00	5.85		
Short-Covering + Open Interest	Price	1					
Script	Prev. OI	Cur. OI	% Chg. Ol	LTP	Price % Chg		
RAYMOND	4,352,800	4,080,800	-6.25	689.65	4.99		
ARVIND	7,070,000	6,580,000	-6.93	81.80	0.18		
RPOWER	97,072,000	89,984,000	-7.30	10.90	7.92		
JUBLFOOD	3,083,500	2,857,000	-7.35	1342.60	0.24		
Fresh Shorts↑Open Interest↓ P							
Script	Prev. OI	Cur. OI	% Chg. Ol	LTP	Price % Chg		
NHPC	14,904,000	18,846,000	26.45	22.65	-3.41		
KSCL	891,000	1,059,000	18.86	537.95	-4.72		
BPCL	4,946,400	5,797,800	17.21	325.50	-1.90		
POWERGRID	9,900,000	11,544,000	16.61	179.45	-2.31		
Long Unwinding + Open Interest	↓ Price						
Script	Prev. OI	Cur. OI	% Chg. Ol	LTP	Price % Chg		
HEROMOTOCO	1,933,200	1,841,000	-4.77	2888.30	-0.20		
SUNPHARMA	52,752,700	50,143,500	-4.95	432.00	-0.88		
PFC	28,588,200	27,137,400	-5.07	100.65	-4.10		
APOLLOTYRE	10,353,000	9,564,000	-7.62	203.90	-1.62		



#### Disclaimer:

The Information provided by SMS or in newsletter or in any document has been prepared by Shah Investor's Home Ltd (SIHL). The Information provided by SMS or in newsletter does not constitute an offer or solicitation for the purchase or sale of any financial instrument or as an official confirmation of any transaction. The information contained herein is from publicly available data or other sources believed to be reliable, but we do not represent that it is accurate or complete and it should not be relied on as such. SIHL or any of its affiliates/ group companies shall not be in any way responsible for any loss or damage that may arise to any person from any inadvertent error in the information contained in this report or SMS. This Information provided by SMS, reports or in newsletter is provided for assistance only and is not intended to be and must not alone be taken as the basis for an investment decision. The user assumes the entire risk of any use made of this information. Each recipient of this Information provided by SMS, report or in newsletter should make such investigation as it deems necessary to arrive at an independent evaluation of an investment in the securities of companies referred to in this information provided by SMS, report or in newsletter should make such investigation as it deems necessary to arrive at an independent evaluation of an investment in the securities of companies referred to in this information provided by SMS, report or in newsletter (including the merits and risks of such investment. The investment discussed or views expressed may not be suitable for all investors. This information is strictly confidential and is being furnished to you solely for your information.

The information should not be reproduced or redistributed or passed on directly or indirectly in any form to any other person or published, copied, in whole or in part, for any purpose. The information provided by report or SMS is not directed or intended for distribution to, or use by, any person or entity who is a citizen or resident of or located in any locality, state, country or other jurisdiction, where such distribution, publication, availability or use would be contrary to law, regulation or which would subject SIHL and affiliates/ group companies to any registration or licensing requirements within such jurisdiction. The distribution provided by SMS or in newsletter in certain jurisdictions may be restricted by law, and persons in whose possession this Information provided by SMS, report or in newsletter is as of the date of the issue date of report or the date on which SMS provided and there can be no assurance that future results or events will be consistent with this information. This information is subject to change without any prior notice. SIHL reserves the right to make modifications and alterations to this statement as may be required from time to time. However, SIHL is under no obligation to update or keep the information current.

Nevertheless, SIHL is committed to providing independent and transparent recommendation to its client and would be happy to provide any information in response to specific client queries. Neither SIHL nor any of its affiliates, group companies, directors, employees, agents or representatives shall be liable for any damages whether direct, indirect, special or consequential including lost revenue or lost profits that may arise from or in connection with the use of the information. Past performance is not necessarily a guide to future performance. The disclosures of interest statements incorporated in the Information provided by SMS, report or in newsletter are provided solely to enhance the transparency and should not be treated as endorsement of the views expressed in the report. The analyst for this report certifies that all of the views expressed in this report accurately reflect his or her personal views about the subject company or companies and its or their securities, and no part of his or her compensation was, is or will be, directly or indirectly related to specific recommendations or views expressed in this report.

#### About Us:

Shah Investor's Home Ltd (SIHL) is an ISO 9001:2008 Certified financial Services Company established in 1994 at Ahmadabad, Gujarat. Customer satisfaction is guaranteed through our diversified product portfolio, professional management and customer first attitude. SIHL was the first broking house in Gujarat with membership in National Securities Depository Ltd (NSDL) and was the first broking name providing services in NSE F&O in Ahmedabad. Today, SIHL ranks among the top most players in Gujarat in retail stock broking area with 45 branches, 350 franchisee across India and providing service to more than 1,25,000 clients.